SUBSCRIPTION INFORMATION

Please address all subscription correspondence to:

Walt Whitman Quarterly Review P.O. Box 0567 Selmer, TN 38375-0567

Subscription customer service: wwqr@magcs.com

Website for subscription: http://wwqr.magcs.com/subscribe

Website for renewals: http://wwqr.magcs.com/renew

To Subscribe		
Name		
Address		
City		
State	ZI	Р
 \$35.00 per year individu Add \$10 postage surchas Payment in US dollars o Multiple-year subscriptio To pay by credit card, card 	ge outside the US ily ns accepted	stitutions

Former Address: (Please ind	clude a mailing label if available)
Name	
Address	
	ZIP
New Address	
Address	
City	
State	ZIP

GUIDELINES FOR CONTRIBUTORS

General Considerations of Style

Essays: Place the title two inches below the top of the page, the author's name two inches below the title, and the text two inches below the author's name. The affiliation of the contributor follows the essay.

Notes, Book Reviews, Bibliographies: These are configured like essays, except the author's name follows the work.

References: Follow *The MLA Style Sheet*, Second Edition. Mark references in the text with raised footnote numbers, not author-year citations in parentheses. Double-spaced endnotes should follow the essay on a new page headed "Notes." Do not use Latin abbreviations for repeated citations. Do not condense the names of publishers or titles. Make references complete so that a bibliography is unnecessary. When citing journal articles, give the volume number of the journal followed by the issue date in parentheses, followed by a comma, followed by the page number(s)—e.g., Joann P. Krieg, "Whitman and Modern Dance," *Walt Whitman Quarterly Review* 24 (Spring 2007), 208-209.

QUOTING AND CITING WALT WHITMAN'S WRITING

When quoting from individual editions of *Leaves of Grass* (the 1855, 1856, 1860, 1867, 1870-1871, 1881), please use the facsimiles available on *The Walt Whitman Archive* (www.whitmanarchive.org), and cite the edition, date, and page numbers, followed by "Available on the *Walt Whitman Archive* (www.whitmanarchive.org)." Do not list the URL of individual page images or the date accessed.

The standard edition of Whitman's work is *The Collected Writings of Walt Whitman*, twenty-two volumes published by the New York University Press under the general editorship of Gay Wilson Allen and Sculley Bradley, and supplemented with volumes published by the University of Iowa Press and Peter Lang. Citations and quotations from Whitman's writings should be keyed to the specific volumes in this edition whenever possible. The Library of America edition of Whitman's *Poetry and Prose* is also acceptable.

After the initial citation, contributors should abbreviate the titles of the *Collected Writings* in the endnotes as follows:

LG	Leaves of Grass, Comprehensive Reader's Edition, edited by Har- old W. Blodgett and Sculley Bradley (1965).
LGVar.	Leaves of Grass: A Textual Variorum of the Printed Poems, edited by Sculley Bradley, Harold W. Blodgett, Arthur Golden, William White. 3 vols. (1980).
EPF	The Early Poems and Fiction, edited by Thomas L. Brasher (1963)
PW	Prose Works 1892, edited by Floyd Stovall. Vol. 1: Specimen Days
	(1963); Vol. 2: Collect and Other Prose (1964).
Corr	<i>The Correspondence</i> , edited by Edwin Haviland Miller. Vol. 1 1842-1867 (1961); Vol. 2: 1868-1875 (1961); Vol. 3: 1876-1885
	(1964); Vol. 4: 1886-1889 (1969); Vol. 5: 1890-1892 (1969);
	Vol. 6: A Supplement with a Composite Index (1977); Vol. 7,
	edited by Ted Genoways (2004).
DBN	Daybooks and Notebooks, edited by William White. 3 vols. (1978).

NUPM	Notebooks and Unpublished Prose Manuscripts, edited by Edward F.
	Grier. 6 vols. (1984).
Journ	The Journalism, edited by Herbert Bergmann, Douglas A. Noverr, and Edward J. Recchia. Vol. 1: 1834-1846 (1998); Vol. 2: 1846-1848 (2003).

PROCEDURES FOR SUBMITTING WORK

To submit original work, please visit the WWQR website at: http://ir.uiowa.edu/wwqr.

Address all correspondence to Editor, *Walt Whitman Quarterly Review*, The University of Iowa, 308 English Philosophy Bldg., Iowa City, IA, 52242-1492. Our telephone number is (319)335-0592. Contributors whose work is published will receive two complimentary copies of *WWQR*.


ORDERING BACK ISSUES

Almost all back issues are available for purchase. Single issues are \$6.00 and double issues are \$12.00 (including shipping charges). When ordering please specify the volume number, issue number, and year of publication for each issue you would like to purchase. Make checks payable to *Walt Whitman Quarterly Review* and mail your order to: Walt Whitman Quarterly Review, Department of English, The University of Iowa, 308 English-Philosophy Bldg., Iowa City, IA, 52242-1492.

The following issues are *not* available for purchase: 4:2/3 (Fall/Winter 1986/1987); 5:4 (Spring 1988); 12:1 (Summer 1994); 13 1/2 (Summer/Fall 1995); 16 3/4 (Winter/Spring 1999).


THE IOWA WHITMAN SERIES Ed Folsom, series editor


New & Recent Titles




Democratic Vistas The Original Edition in Facsimile by Walt Whitman · edited by Ed Folsom

"By an extraordinary feat of scholarship and interpretation, Ed Folsom's new edition of Democratic Vistas presents this difficult work, troubled yet ecstatic, as something of great significance to our own times. With its historical notes and annotated bibliography and the important new scholarship in the introduction, this edition offers both context and tools for analytical interpretation."-Alan Trachtenberg, Yale University 214 PAGES · \$24.95 PAPERBACK







Leaves of Grass, 1860: The 150th Anniversary Facsimile Edition by Walt Whitman · edited by Jason Stacy 550 PAGES · \$24.95 PAPERBACK

Walt Whitman, Where the Future Becomes Present edited by David Haven Blake & Michael Robertson 200 PAGES · 12 PHOTOS · \$39.95 HARDCOVER

Walt Whitman & the Class Struggle · by Andrew Lawson 186 pages · 2 photos · \$29.95 hardcover



www.uiowapress.org · order toll free 800.621.2736

Great News!


The University of Nebraska-Lincoln has been offered a \$500,000 "We the People" NEH challenge grant to support the building of a permanent endowment for the *Walt Whitman Archive*. The grant carries a 3 to 1 matching requirement, and thus we need to raise \$1.5 million dollars in order to receive the NEH funds.

To raise \$1.5 million dollars is a huge task but it is for a remarkably important cause: to make freely available all of the writings of the great poet of democracy.

Big accomplishments are achieved through a series of small steps. Please add your name to the list of supporters of the *Whitman Archive*. Visit www.whitmanarchive.org to make your gift.



ISSN 0737-0679



A photograph by Theona Peck Harris of "John Burroughs reading Leaves of Grass by Whitman" (so inscribed on the back of the photo). Burroughs (1836-1917) was Whitman's close friend and disciple as well as one of America's great nature writers. In this photo, he appears to be reading the 1892 "Deathbed edition" of Leaves, open to "Song of the Open Road," pp. 124-125. Harris's photograph was the basis for the frontispiece in Clara Barrus's *Our Friend John Burroughs* (1914). The photo, along with two others of Burroughs reading *Leaves*, is part of the Glenn Schaeffer Walt Whitman Collection, University of Iowa Libraries Special Collections.